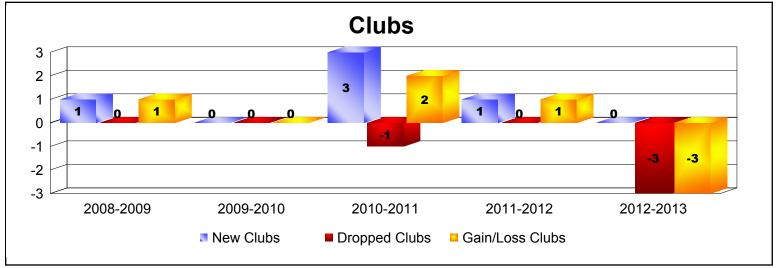
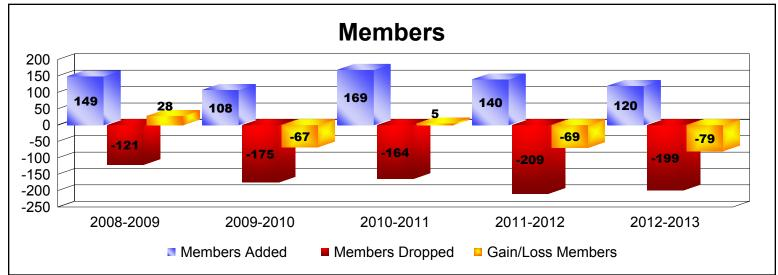
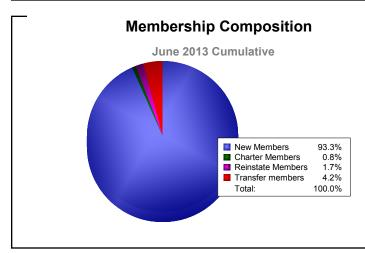
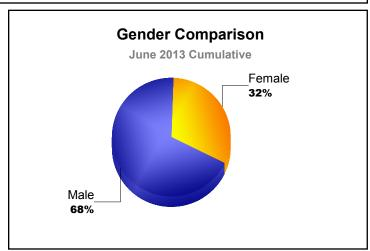
District 12 O As of June 2013 Cumulative

Year	New Clubs	Dropped Clubs	Gain/ Loss Clubs	New Members	Charter Members	Reinstate Members	Transfer Members	Total Member Added	Total Members Dropped	Gain/ Loss Members
2008-2009	1	0	1	111	27	7	4	149	-121	28
2009-2010	0	0	0	101	2	2	3	108	-175	-67
2010-2011	3	-1	2	65	81	3	20	169	-164	5
2011-2012	1	0	1	65	59	15	1	140	-209	-69
2012-2013	0	-3	-3	112	1	2	5	120	-199	-79
Average	1	-1	0	91	34	6	7	137	-174	-36









MBR0065 Page 1 of 1 9/12/2013 11:17:35AM